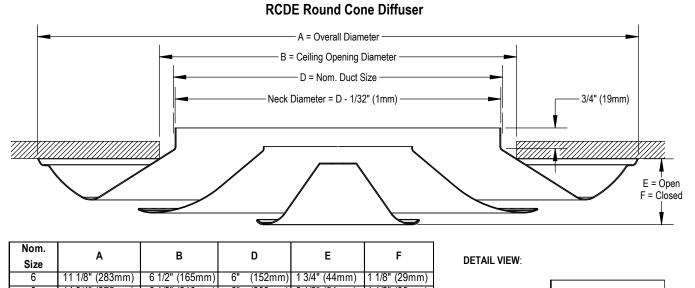


Submittal Sheet



Size		D	D		
6	11 1/8" (283mm)	6 1/2" (165mm)	6" (152mm)	1 3/4" (44mm)	1 1/8" (29mm)
8	14 3/4" (375mm)	8 1/2" (216mm)	8" (203mm)	2 1/8" (54mm)	1 1/2" (38mm)
10	18 1/4" (464mm)	10 1/2" (267mm)	10" (254mm)	2 7/8" (73mm)	2 1/8" (54mm)
12	22" (559mm)	12 1/2" (318mm)	12" (305mm)	3 1/8" (79mm)	2 3/8" (60mm)
14	26" (660mm)	14 1/2" (368mm)	14" (356mm)	3 3/4" (95mm)	2 5/8" (67mm)
16		16 1/2" (419mm)			
18	32 1/2" (826mm)				
20	· · · ·	20 1/2" (521mm)	(/		```
24	43 1/4" (1099mm)	24 1/2" (622mm)	24" (610mm)	7 3/4" (197mm)	6 5/8" (168mm)



· Heavy gauge steel

NOTE:

- · Horizontal pattern, two position adjustment
- Tool free removal of inner cone assembly

Factory tolerance ±1/32" (1mm)



1 1/8" (29mm)

□ B12 - Standard White

Optional finishes available:

- Optional colors
- Custom colors
- · See finishes brochurefor additional information. Contact your PRICE representative for leadtimes and pricing.



Horizontal Airflow

ACCESSORY:

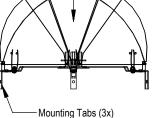
□ SC - Safety Chain

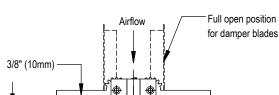
Scan for link to additional product information and installation instructions



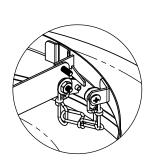
DAMPERS (shipped loose)

□ VCR7 - Steel radial opposed blade damper (sizes 6" to 24") Airflow





□ VCR8 - Steel full flow damper, duct mounted (sizes 6" to 14")



Use standard flat blade screwdriver to operate damper

ALL METRIC DIMENSIONS () ARE SOFT CONVERTED. IMPERIAL DIMENSIONS ARE CONVERTED TO METRIC AND ROUNDED TO THE NEAREST MILLIMETER

